

Please write clearly, in I	block capitals.		
Centre number		Candidate number	
Surname			
Forename(s)			
Candidate signature			/

GCSE DESIGN AND TECHNOLOGY

Date of Exam

Morning

Time allowed: 2 hours

Materials

For this paper you must have:

- normal writing and drawing instruments
- a calculator
- a protractor.

Instructions

- Use black ink or black ball-point pen. Use pencil only for drawing.
- Fill in the boxes at the top of this page.
- Answer all questions.
- You must answer the questions in the spaces provided. Do not write on blank pages.
- Do all rough work in this book. Cross through any work that you do not want to be marked.

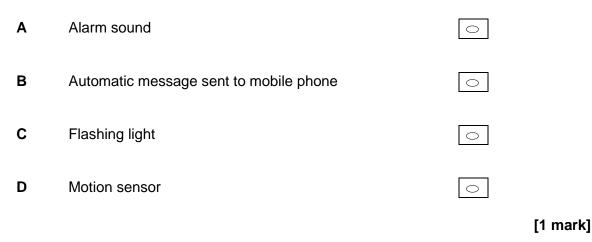
Information

- The marks for questions are shown in brackets.
- The maximum mark for this paper is 100.
- There are 20 marks for Section A, 30 marks for Section B and 50 marks for Section C.

SECTION A - Core Technical Principles

Questions **1-10** are multiple choice questions. For multiple choice questions you should shade in **one** lozenge. If you make a mistake, cross through the incorrect answer and shade the correct response.

A designer has created a security system for use in a home. The system is intended to alert the home owner to an intruder. What is the input in this system?



2 Figure 1 shows a stool.

1





When a person sits on this stool, what is the main force on the stool leg?

			[1 mark]
D	Torsion	0	
С	Tension	0	
В	Shear	0	
Α	Compression	0	

Which of the following metals should not be used outdoors without a protective coating of a different material?

3

		[1 mark]
D	Zinc	\bigcirc
С	Low carbon steel	0
В	Copper	0
Α	Aluminium alloy	\bigcirc

4 Which **one** of the following is a production method based on providing stock as it is needed?

			[1 mark]
D	Just in Time Manufacturing	0	
С	Integrated Manufacture	0	
В	Flexible Manufacturing	0	
Α	Computer Aided Manufacture	0	

5	Which	one of the following statements is true?	
	Α	Balsa is a natural material used in model making	0
	В	Medium Density Fibreboard is a man-made material commonly used for outdoor furniture	0
	С	Silk is a man-made material used in the textiles indus	stry 🔾
	D	Urea formaldehyde is a natural material used to manufacture electrical sockets	 [1 mark]
6	What is the	definition of a smart material?	
	Α	A material that can hold data	0
	В	A material that can withstand excessive force	0
	С	A material that reacts to changes in the environment	0
	D	A material that shrinks when heated	0
			[1 mark]
7	Design this cal	ers often create products that they know will have a lim led?	ited life span. What is
	Α	Design for disassembly	0
	В	Design for maintenance	0
	С	Planning for manufacture	0

D Planned obsolescence

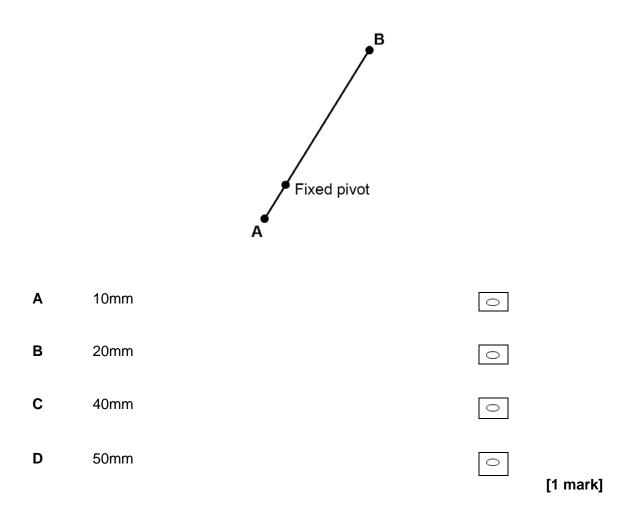
[1 mark]

 \bigcirc

Which of the following is a thermosetting polymer?
 A Acrylic (PMMA)
 B High Density Polythene (HDPE)
 C Polyester resin (PR)
 D Polypropylene (PP)

The diagram below shows the movement of a lever which is part of a toy. The distance from point **A** to the pivot is 10mm. The distance from point **B** to the pivot is 40mm. If point **A** moves 10mm to the right, how far would point **B** move to the left?

9



 10
 Which one of the following is a softwood?

 A
 Beech

 B
 Mahogany

 C
 Oak

 D
 Spruce

11 State **two** properties of natural fibres that make them suitable for clothing.

	[2	marks]
Property 1		
Property 2		

State two reasons why corrugated cardboard is used as packaging for cooked pizzas.
[2 marks]
1.

2.

12

13 . 1	In 2010 the use of renewable energy in the UK accounted for 6.5% of total
	energy usage. By 2015 this figure had increased to 25%.

Give two reasons for the increase in the use of renewable energy sources.

[2 marks]

13 . **2** Explain why some people are opposed to the use of renewable energy sources.

[2 marks]

13.3 The amount of renewable energy generated in 2015 was 83.3 Terawatt hours (TWh).The ratio of solar power to other forms of renewable energy was 1:10.What amount of energy was attributed to solar power?Give your answer to 1 decimal point.

[2 marks]

SECTION B - Specialist Technical Principles

The following are examples of different stock forms.


		Stock forms		
Acrylic rod	Corrugated cardboard sheet	Aluminium sheet	Wool yarn	Medium Density Fibreboard (MDF)

14 Choose one of the stock forms in the table on page 10. Name one of the primary sources it is made from. In the box below, use notes and/or sketches to explain the process of changing it from primary source to stock form.

[5 marks]

Name of stock form

Name of primary source



15	Describe two ways that materials and/or products are strengthened or reinforced.
	Give examples in your answer. [2 x 2 marks]
1.	
2.	

16 . 1

Choose **one** product or component in **Figure 2** and describe **two** features that make it suitable for mass production.

[2 x 2 marks]

		NEWS www.	E.S.		
Steel car door	Polymer toy musical instrument	Newspaper	Cotton T - Shirt	Printed Circuit Board	Flat pack furniture

Figure 2

Name of product/component Feature 1 Feature 2

16 . 2

Name **one** industrial process used in the manufacture of the product or component you have chosen for question **16.1**.

In the box below, use notes **and/or** sketches to explain this process in detail.

Name of industrial process:

[5 marks]



17 Circle **one** of the following and give **two** reasons why its characteristics or physical properties are suitable for its intended use.

- Polypropylene for a school stacking chair
- Foam core board for a display board
- Brass for a trumpet
- Pine for a bedroom wardrobe
- Silk for use in a men's tie
- Printed Circuit Board (PCB) for use in a hand held game

18 Designers sometimes choose materials according to their impact on society and the environment.

Examples include the use of fair trade cotton, recycled components and biodegradable packaging.

Evaluate how the use of such materials might be seen as the ethical choice.

[10 marks]

DO NOT WRITE ON THIS PAGE

SECTION C - Designing and Making Principles



The product below is a GPS Sports Watch worn by adult runners to monitor activity and aid training.

Specification

- Lightweight
- Waterproof (face and strap)
- Rechargeable battery
- Battery lasts up to 3 weeks (10 hours in GPS mode)
- Watch features include; time, date, calendar, alarm, touchscreen and GPS for recording sporting data.

Evaluate the watch in terms of its:

19 . 1	suitability for the user	[4 marks]
19 . 2	aesthetic quality	[4 marks]

19 . 3 ergonomics [4 marks]

20	1
----	---

Explain what is meant by the term 'anthropometrics' and why it is important for designers to consider.

[4 marks]

		[2 x 2 mar
1.		
2		
2.		

20 . 2

21 . 1

You have been asked to redesign the watch shown on **page 19** to make it suitable for a child aged between 9 and 11 years old.

The data in the table below shows the preferred colour scheme according to 240 children aged between 9 and 11 years old.

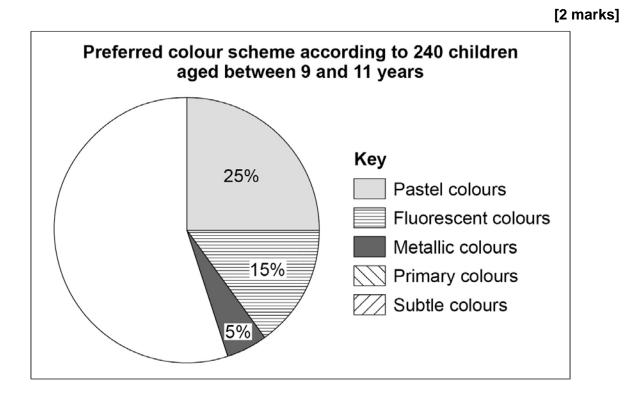
Complete the table by calculating the missing percentage of children who like different colours.

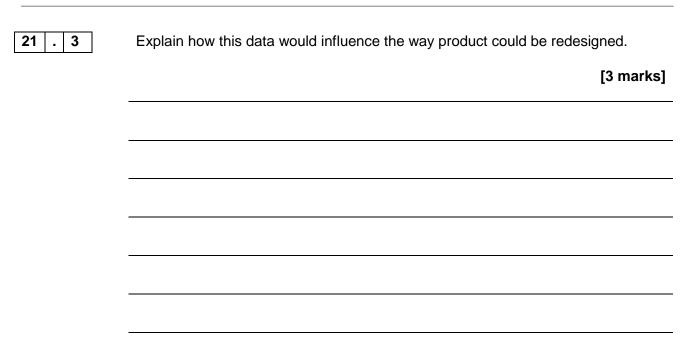
[1 mark]

Colour Scheme	Number of children	Percentage of total
Pastel colours	60	25%
Primary colours	102	
Fluorescent colours	36	15%
Subtle colours	30	
Metallic colours	12	5%
Total	240	

21. **2** Using the information from the table in question **21.1** complete the pie chart below showing the **percentages** of children who like different colours.

You must show your calculations.





. 1	Study the image and specification of the watch on page 19.	
	You have been asked to redesign the watch for a child aged betwee years old. In order to make the watch more appealing to children it for activities other than running.	n 9 and 11 should allow
	Give four changes or additions to the original design specification a how each would make the watch suitable for the new target market.	nd explain
	You should not refer to the colour of the watch in your answer.	
		[8 mark
1		
2		
3		
4		

22.2 Explain why having a design specification is important to designers and how this helps to ensure a successful outcome.

[3 marks]

23		1	
----	--	---	--

Name a suitable material **or** system that designers might use to create a model of a design.

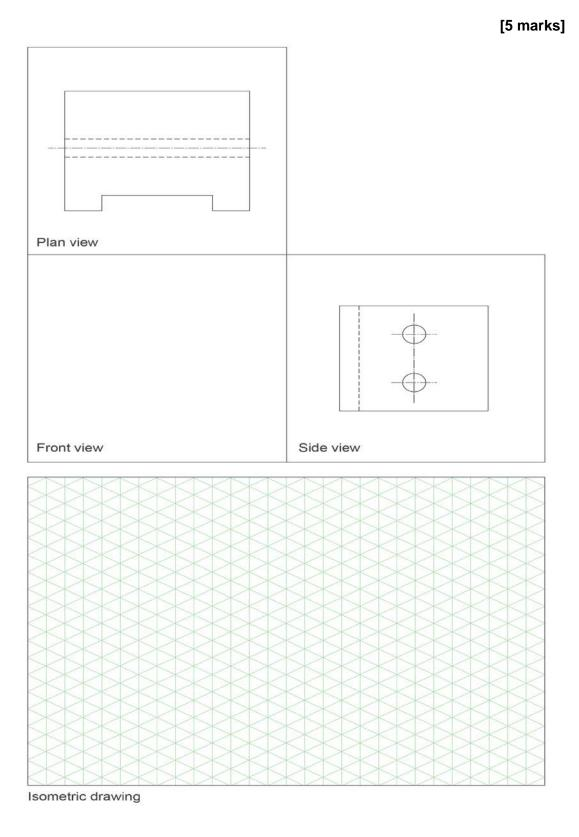
[1 mark]

23 . **2** Explain why designers create models of their designs before final manufacture.

[3 marks]

Below is a drawing of part of a point of sale display.

Complete the third angle orthographic projection by adding a **front view** and **isometric drawing** of the shape in the boxes provided.



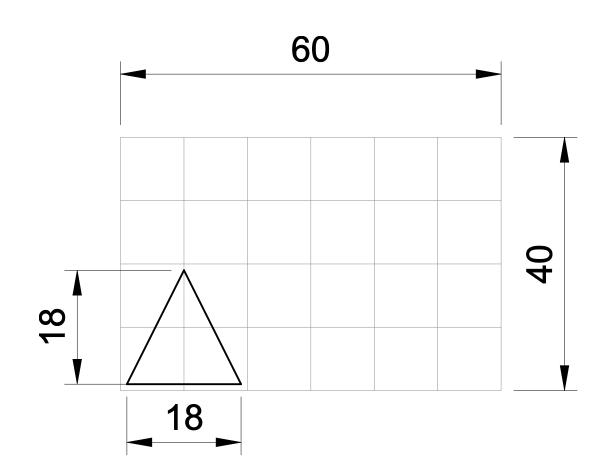
24

25 . **1** When packaging is cut out 'hesting' is used to ensure that minimal material is wasted.

A piece of material measures 60mm by 40mm. A triangle pattern measures 18mm (height) by 18mm (base).

The first triangle has been placed on the material. Repeat the triangle pattern to ensure that as many as possible fit on the material.

[1 mark]



25. **2** Calculate the amount of material wasted when producing the shapes you have drawn in **Question 25.1**.

Assume no material is wasted when cutting.

[3 marks]

END OF QUESTIONS